

#### CONGRATULATIONS

You are the proud owner of an exclusive *Melvin Aluminium Radiator* which has been specially produced by our craftsmen who would wish you to enjoy many years of satisfaction from it.

# INSTALLATION

This product must be installed by a fully qualified engineer.

On commissioning, flush the central heating system thoroughly using a proprietary solution to ensure that aggressive substances such as fluxes and manufacturing residue, from which internal surfaces of your radiator can sustain irreparable damage are removed. A specifically approved inhibitor for aluminium radiators needs to be subsequently added to the heating system in order to protect the radiator and other parts of the central heating system to promote extended operating lifespan. Please ensure, when adding inhibitor, not to underdose or overdose and follow the inhibitor instructions. **The Ph level** of the system water should be between **6.5 and 7.5**.

The inhibitor must not be based nitrate based!

Do not used softened water in your radiator!

Beware of own brand inhibitors!

Warma recommends FERNOX F1 or equivalent inhibitor for your radiators.

### MAINTENANCE

From time to time it is advisable to clean your towel rail with a warm damp cloth. Never use any form of abrasive cleaner or chemical.

Corrosion inhibitor must also be regularly maintained, please consult your engineer for details.

#### IMPORTANT

Maximum working pressure of this radiator is **10 bar**.

This radiator is to be used on Domestic Central Heating systems only. (Not suitable for use on direct hot water systems). Please consult your engineer or supplier.

#### WARRANTY

Your *Melvin Aluminium Radiator* has a manufacturer's warranty for five years in respect of defective materials and workmanship and subject to installation being carried out by a qualified engineer in accordance with good practice and the appropriate corrosion inhibitor being regularly maintained.

# REINA DESIGNER RADIATOR

# Instructions Manuel

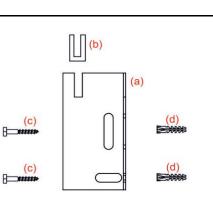


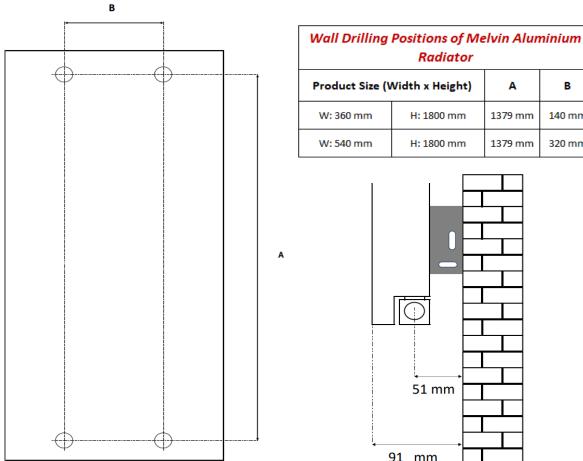
#### Melvin Aluminium Radiator

Wall Fixing Set Includes;		
4	Bracket <mark>(a)</mark>	
4	Plastik buffer <mark>(b)</mark>	
8	Wall Screw (c)	
8	Wall Plug <mark>(d)</mark>	

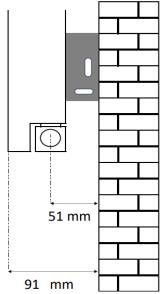
Air Vent Plug & Blanking Plug come installed on the radiator.

 ${\ensuremath{\it J}}$  Also The Wall Fixing Set includes decorative chrome caps for plugs.





Radiator							
Product Size (Width x Height)		Α	в				
W: 360 mm	H: 1800 mm	1379 mm	140 mm				
W: 540 mm	H: 1800 mm	1379 mm	320 mm				

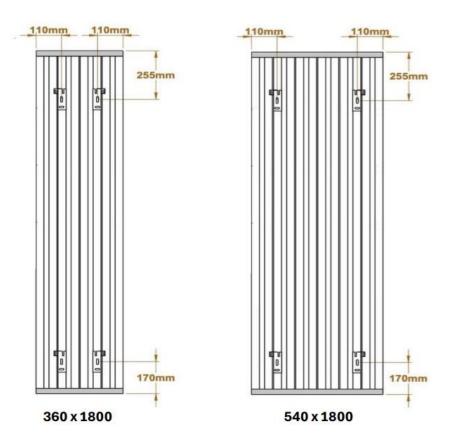


#### **IMPORTANT NOTES**

Maximum working pressure is 10 bar.

This radiator is manufactured from aluminium and is only suitable for installation within a domestic central heating system with a corrosion inhibitor added to the water. (Not suitable for use on direct hot water system) The Ph level of the system water should be between 6.5 and 7.5.





Melvin Aluminium Radiator (HxW)	Mid. Connection Option (50 mm)	Resistance holes on the bottom collector	
1800x360		Ø	
1800x540			

Reaction to fire: A1	
Release of dangerous substances: None	CE
Maximum operating pressure: 1000 kPa	
Surface temperature maximum: <b>110 °C</b>	
Resistance against corrosion: No corrosion after 100 h humidity	
Resistance against minor impact: Class 0	