











2 Years Guarantee



Material: Stainless Steel

The Maira Dry Electric Heated Towel Rail, crafted from premium stainless steel, features an integrated towel shelf, concealed wiring, and a discreet bottom-right control panel. With dry electric technology and a timer function offering 2, 4, and 24-hour settings, it delivers excellent heat output and sleek, efficient functionality.



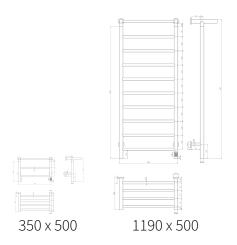









Available Sizes



Available Colours







Dimensions & Technical Data

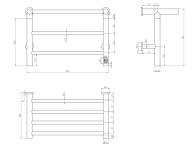
_	Height (mm)	Width (mm)	Wall Distance (mm)	Dry Weight	No. Bars	Fuel Type	
	350	500	280	-		Е	
	1190	500	280	-		Е	

C: Central Heating / E: Electric / D: Dual Fuel

MAIRA Stainless Steel Towel Rail



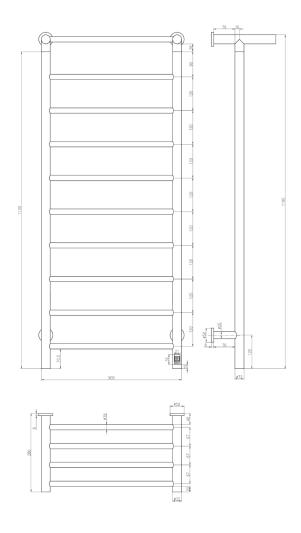
350mm HEIGHT x 500mm WIDTH







1190mm HEIGHT x 500mm WIDTH







Electric Heat Outputs

Model/Sk	(U Height	(mm) Width (n	nm) Colour	Watts
DE-MAR03	55K 350	500	● Black	80W
DE-MAR03	55C 350	500	➡ Polished Stainless Stee	el 65W
DE-MAR119	95K 119	0 500	Black	165W
DE-MAR119	95C 119	0 500	● Polished Stainless Stee	el 145W